

#### **IMSF 2011 – HONG KONG**

## UK SHIPPING AND THE ECONOMIC IMPORTANCE OF THE MARITIME CLUSTER

1st JUNE 2011



#### JOHN DOWDEN

SENIOR MANAGER:
MEMBERSHIP DEVELOPMENT
POLICY SUPPORT – DATA & RESEARCH

CHAIRMAN:
IMSF
ECSA (STATISTICS WG)



#### **UK CHAMBER OF SHIPPING**

TRADE ASSOCIATION FOR THE UK SHIPPING INDUSTRY

140 MEMBERS AND ASSOCIATES

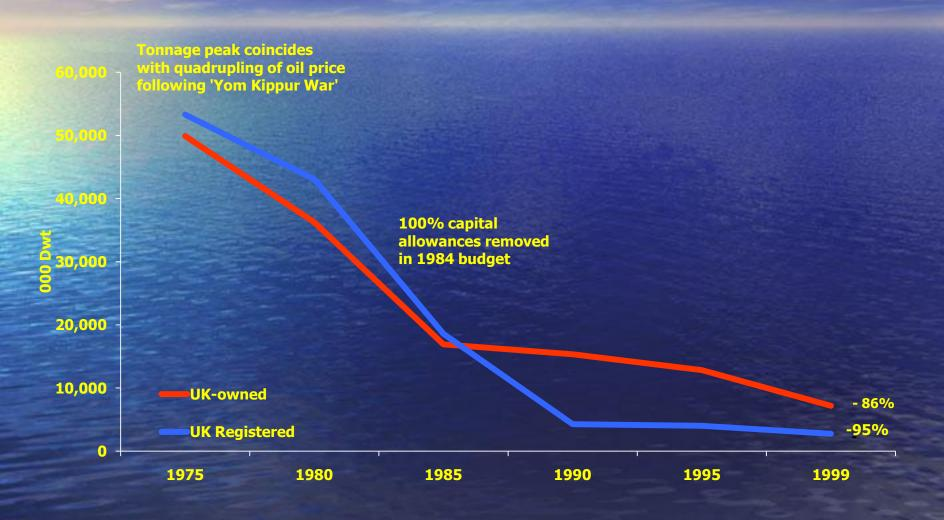
**930 SHIPS** 

**25 MILLION GROSS TONS** 

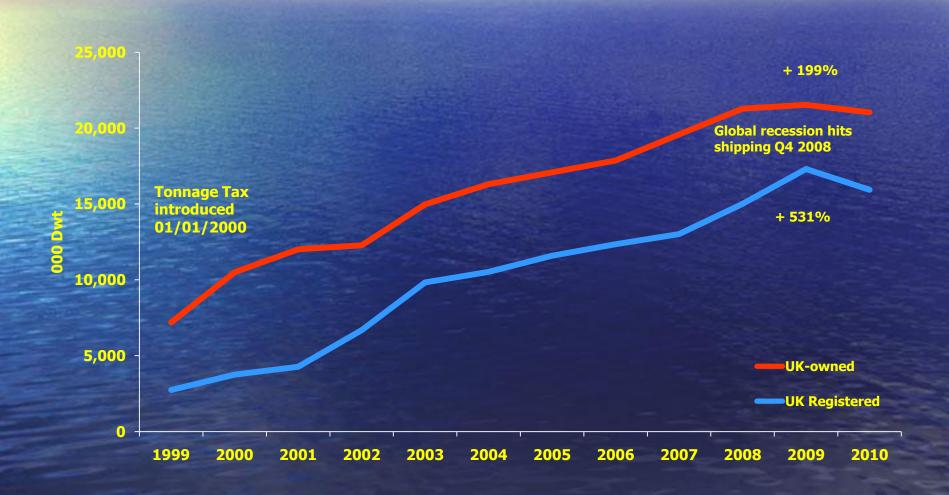


# UK SHIPPING SOME HISTORICAL CONTEXT

#### UK-OWNED/FLAG FLEETS 1975 - 1999



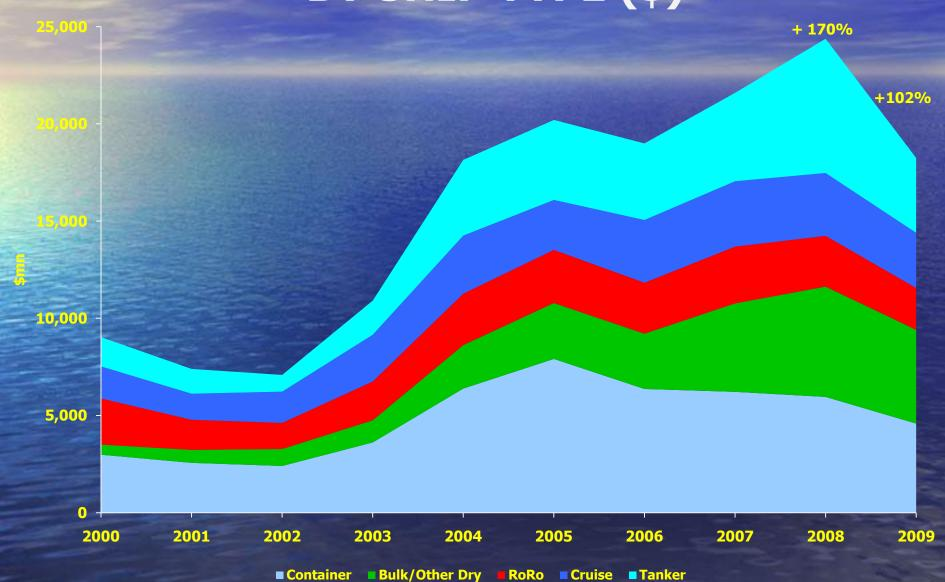
#### UK-OWNED/FLAG FLEETS 1999 - 2010



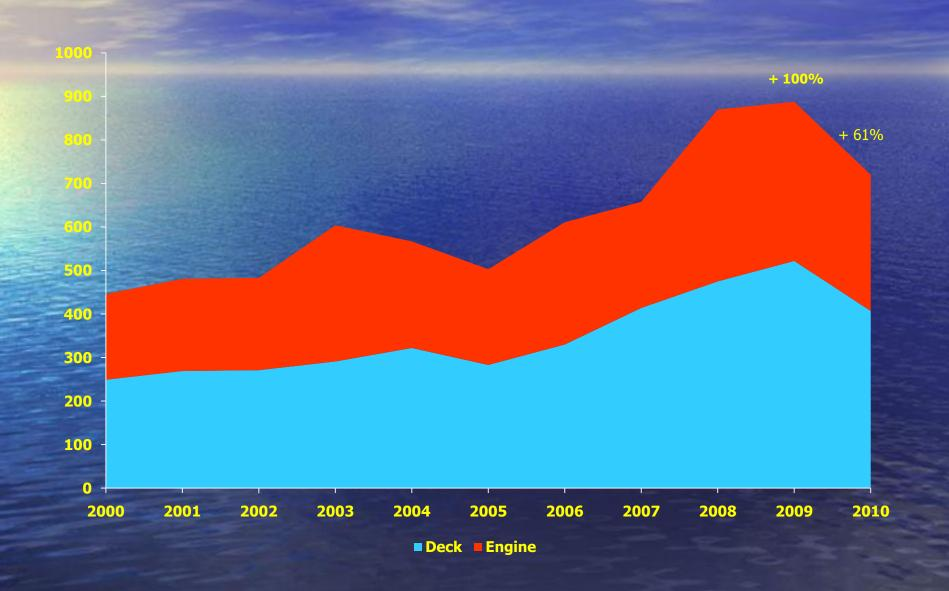
#### UK OWNED SHIPS - REVENUE BY SHIP TYPE (£)







#### OFFICER CADETS - NEW STARTS





### THE MARITIME CLUSTER IN THE UK ECONOMY



### DIRECT CONTRIBUTION FROM UK SHIPPING (2009)

GDP £6.1 BILLION (0.4% of

total gdp)

TAXATION £760 MILLION

EMPLOYMENT 117,000



### OVERALL CONTRIBUTION FROM UK SHIPPING (2009)

GDP £12.9 BILLION

TAXATION £3.7 BILLION

EMPLOYMENT 268,000



# DIRECT CONTRIBUTION FROM UK MARITIME BUSINESS SERVICES (2009)

GDP £1.5 BILLION

TAXATION £483 MILLION

EMPLOYMENT 11,100



# OVERALL CONTRIBUTION FROM UK MARITIME BUSINESS SERVICES (2009)

GDP £3.8 BILLION

TAXATION £1.4 BILLION

EMPLOYMENT 64,000



### DIRECT CONTRIBUTION FROM UK PORTS (2009)

GDP £6.9 BILLION

TAXATION £2.3 BILLION

EMPLOYMENT 112,000



### OVERALL CONTRIBUTION FROM UK PORTS (2009)

GDP £16.9 BILLION

TAXATION £5.7 BILLION

EMPLOYMENT 337,000



### COMBINED DIRECT CONTRIBUTION (2009)

GDP £13.1 BILLION (0.9% of

total gdp)

TAXATION £3.1 BILLION

EMPLOYMENT 227,000



### COMBINED OVERALL CONTRIBUTION (2009)

GDP £26.5 BILLION (1.9% of

total gdp)

TAXATION £7.8 BILLION

EMPLOYMENT 531,000 (1.8% of total

employment



